

STYLE & SIMPLICITY ROLLED INTO ONE







The Priory Group has over 50 years of expertise in roller door manufacture. Over that time we've learnt that quality doesn't need to be sacrificed to make products that are good value.

Based at Smethwick in the West Midlands, the origins of the place name Smethwick are suggested to mean "smiths" place of work, a fitting location for Priory, as we hold craftsmanship as central to how we manufacture our Europa Garage Door.

Welcome to this guide to choosing Europa Insulated Roller Garage Doors -Style & Simplicity Rolled into One.



WELCOME TO YOUR NEW GARAGE DOOR!















EFFORTLESS TECHNOLOGY

PAGE 6

Using a Europa roller garage door is always easy and effortless.



INTELLIGENT DESIGN

PAGE 8

It's hard to imagine a more convenient, practical and easy to use garage door.



KEEPS OUT THE WEATHER

PAGE 12

Draughty and leaf blown garage? Europa brings your garage back in from the cold.



SO COLOURFUL!

PAGE 14

A spectrum of colours and finishes to suit every taste and style of home.



PEACE-OF-MIND SECURITY

PAGE 18

Strong and secure, Europa protects your home and is alarmed as a standard feature.



EUROPA COMPACT* & EUROPA COMPACT

PAGE 20

When space is really tight, look to the Europa Compact or Europa Compact⁺ for the ideal solution.



IN DETAIL

PAGE 24

The sum of the parts... Europa is designed for lasting quality.



OPTIONS & ACCESSORIES

PAGE 26

A host of choices to personalise your door.



SMART HOME

PAGE 27

How you use Europa can be tailored to suit your ideal lifestyle.



THE CHECK LIST


PAGE 30

All the benefits of Europa at a glance and its space requirements.









INTELLIGENT DESIGN

It's hard to imagine a more convenient, practical and easy to use garage door...



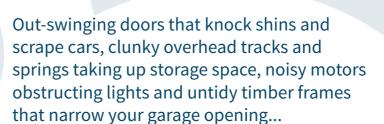
MAKE SPACE INSIDE YOUR GARAGE



This means you are free to use the overhead space in your garage for storage space clear of any obstructions. The housing box into which the door rolls is typically just 300mm deep.

From the inside, Europa is neat, uncluttered and easy to keep clean.

THE SPACE CREATOR!



...Europa changes everything.

MAKE THE BEST USE OF YOUR DRIVEWAY

Opening vertically allows you to park as close as you like on your drive and inside the garage.


No out-swing or curving around overhead tracks as Europa opens, keeps things simple. No more trying to judge how much space to leave to allow the door to open - trust your parking sensors!


MORE ROOM MAKES PARKING EASIER

Europa is typically fitted behind the garage opening, increasing drive through room.

With no need for a timber sub-frame you can gain as much as 150mm (6") extra drive through width and up to 75mm (3") extra drive through height perfect for 4x4's and today's wider vehicles.











COMPLETE CONTROL





SOMFY SYSTEMS, SIMPLY THE BEST

Everything you want from a system to control your garage door. Safe, reliable and easy to use.

Somfy is the world's leading manufacturer of powered solutions for roller doors. At the heart of every Europa roller garage door is a Somfy control and safety system powering the Europa Drive motor. Somfy has been designing its solutions for over fifty years and is rightly considered the best! The 5-year warranty covers everything but the remote control

keyfobs, bulbs and batteries.



Europa is independently tested and certified safe to the safety standard BS EN 13241-1.

Safety always comes first and the intelligent wireless system is constantly monitoring safety. The bottom edge of the door has an optical sensor inside the rubber bottom seal. The sensor instantly stops and reverses the door a short distance when an obstruction compresses the seal.

The bottom edge system is a legal requirement of the safety standard BS EN 13421-1 and is also part of the UKCA marking requirement. A door that is not UKCA marked or is UKCA marked and does not use this system is both illegal and unsafe - always put safety

As part of the safety standard, all doors over 20kg are also protected by a safety brake that activates and stops the door should the motor brake fail - complete peace-of-mind.







KEEPS OUT THE WEATHER

Draughty and leaf blown garage? Europa brings your garage back in from the cold.

Garage under a bedroom?



The flexible rubber bottom seal.













STOP THOSE DRAUGHTS

Designed to keep the weather outside.

With a traditional garage door, gaps all around the door and no insulation make your garage a cold and unwelcoming space.

Europa has draught brushes inside the guide frame (which also help the door run smoothly and quietly), a rubber threshold seal and a draught brush at the top. Europa is designed to significantly reduce the chill factor. Add to this the insulation filled door curtain and your garage really comes in from the cold.

Keeping out draughts that can quickly cool a space makes Europa ideal for homes with the garage underneath a bedroom.



Brush strips and nylon loop strips help keep draughts at bay at the top and sides of the door.



THE DRAUGHT **ELIMINATOR!**



AN EXTRA ROOM?

What would you like to do with your garage?

Home gym, workshop, studio? Keeping things temperate is much easier with Europa!













SO COLOURFUL!

A spectrum of colours and finishes to suit every taste and style of home...



CLASSIC, HERITAGE...






























THE BIGGEST RANGE

Textured, smooth and wood effects.

The door curtain of the Europa and Europa Compact is available in all of the finishes below. Many colours are available in smooth or textured finishes - see the swatches for availability.

Smooth finishes are a factory applied, high grade powder coating that has a satin surface. Textured colours are a textured laminate applied over a powder-coated base adding an attractive yet subtle texture that also improves durability.

...OR CONTEMPORARY!



Europa Compact+

Europa Compact



















The colours shown here are for illustration purposes only and limited by the printing process.

Please ensure you have seen a sample of your selected colour.

There may be a slight shade and sheen difference between the door curtain and the bottom slat and other parts of the door such as the guides and the door housing box due to the different coating processes required for each element.

Over time some marking to the door curtain inside and out will occur in the course of operation. This is normal for all types of roller door.



A FULL BOX AS STANDARD

& options to coordinate finishes across all parts of the door...

HOW DO I LOOK?

Europa comes with a full door box as standard, not a costly extra...

A full door box makes
everything neat and tidy. It's
practical too, as it prevents
dust and other debris
dropping onto the door
mechanism, extending the
life of the door.

By enclosing the door roll it also adds extra safety, reducing the possibility of entrapment.



WHAT COLOUR IS THE REST OF THE DOOR?

Plenty of options to colour-coordinate elements of your door.

Your Europa door is made up of the curtain that runs in the side guides and rolls into the box at the top of the guides.

Each of these elements has standard and optional finishes allowing you to coordinate or contrast with the outer face of the door:

Guides & box - standard finishes.

Solid coloured doors - White. Wood effect doors - Brown.



Guides & box - optional finishes.

As an option, guides and box are available colour coordinated to the door curtain on solid coloured doors and smooth finish Golden Oak, Rosewood, Walnut & Irish Oak.

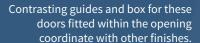
Anteak, Dark Oak, Oregon, Winchester and Mahogany are only available with brown or contrasting solid colour guides and box.

Door curtain - standard finishes.

The inner face of the door curtain is coloured in a complementary shade to the outside finish. Smooth wood effect doors have a matching inner face, textured wood effect doors have a brown inner face.











PEACE-OF-MIND SECURITY

Strong and secure, Europa protects your home and is alarmed as standard.



SECURE YOUR SPACE

Keep your garage and home secure with Europa. Choose Europa Elite for added security, it's been tested and awarded the prestigious Secured by Design Police Preferred Specification certification.



WHAT IS SECURED BY DESIGN?

Crime Prevention Initiative

Secured by Design is part of Police Crime Prevention Initiatives that work on behalf of the Police Service to deliver a wide range of crime prevention and demand reduction initiatives across the UK.

Secured by Design

Secured by Design plays a significant crime prevention role in the planning process to design out crime. It has achieved some significant success including one million homes built to Secured by Design standards with reductions in crime of up to 87%.

Rigorous testing

Products must be subject to rigorous testing and additionally be fully certificated by an independent, third-party certification body accredited by the United Kingdom Accreditation Service (UKAS) before being allowed to carry the Secured by Design logo - this is the only way for companies to obtain police accreditation for security-related products in the UK.

Europa Elite - Tested as Secured by Design

WHAT'S IN YOUR GARAGE?

It's always a surprise when you add up the value of items stored in your garage...

Add to that, the fact that there is often an interconnecting door from the garage into your home and a secure garage door doesn't just make sense, it becomes essential.

Auto-locking

Europa doors are held securely closed by auto-locks that prevent the door from being forced up. From the outside there is no visible lock for intruders to attack

Alarmed as standard

If an attempt is made to force up the bottom of the door, a sensor triggers a piercing 105dB alarm on the door's control panel to deter would-be intruders.



Secured by Design certified security

If security is your priority, choose Europa Elite. Elite signifies the door has been designed with security in mind and uses strengthened components in its construction and 100mm deep security guides.

Europa Elite has been independently tested to the Secured by Design Police Preferred Specification and is certified secure.

























Auto-locks (Europa Elite shown) and a built-in 105dB alarm are standard on every Europa









THE REMOTE CONTROL CHOICE

Compact+ for extra performance!

The Europa Compact⁺ brings all the convenience of its bigger sister the Europa.

It uses the same remote control and safety system to ensure your life is effortless and completely safe, even when the door is operated without being in view.

The Europa Compact⁺ is compatible with the full range of automation accessories and smart home options.





SIMPLE SWITCH OPERATION

Compact for press and hold to open!

If you don't need remote control, the Europa Compact is a great choice. It operates with a simple rocker switch. Press the up arrow once to fully open the door and press and keep holding the down arrow until the door is fully closed.

The rocker switch is fitted inside the garage by the door, to ensure you can watch the door as it opens and closes to comply with safety legislation. If you see an obstruction as the door is closing, just release the switch and the door stops instantly!





HOW DO THEY COMPARE?

Compare the Europa Compact⁺ to the Compact in the table below and the full range on page 30.





	Security	
•	Secure Locking System	•
•	Holiday Security Mode	
•	Alarm 105db	
	Safety	
•	UKCA Marked	•
•	Safety Edge	
	Automation	
0	Rocker Switch Hold-to-Run	•
0		•
• •	Rocker Switch Hold-to-Run	•
•	Rocker Switch Hold-to-Run Remote Control	•
•	Rocker Switch Hold-to-Run Remote Control Remote Control Accessories	•

For warranty information, see page 30

Key: ● Standard O Optional




IN DETAIL

The sum of the parts...
Europa is designed for lasting quality.









Safe

The intelligent safety edge senses obstructions, stopping and reversing the door on contact.



Intelligent Control

The door's brain - a courtesy light guides your way, an alarm deters intruders, push buttons allow door operation and the control unit powers and monitors the motor and safety systems.



Secure & Quiet

Auto-locks (Europa shown) hold the door securely closed and felt on the locking rings keeps the door operating quietly.



Override for Power Failure

If the power fails a hand crank is supplied with all doors to wind the door open.



Concealed Motor

The powerful motor is fast and quiet and concealed inside the barrel of the door.



Full Box As Standard

Protecting the mechanism from dirt, keeping the door safe and looking very neat and tidy!



Weather protection

Insulated doors slats reduce the transmission of sound and heat. Brushes in the guides and the bottom rubber compression seal help keep draughts and the weather outside.



6

Safety Brake

Europa doors over 20Kg feature a safety brake that stops the door dropping if the motor or motor brake fails.



Matching Guides & Box Option

Most solid colours and many wood effect doors are available with a complimenting finish as an option - see pages 16-17.





OPTIONS & ACCESSORIES

A host of choices to personalise your door.



Keygo Remote Control

Adding extra remote controls is easy. Two Keygo 4-button keyfob remote controls that are included as standard with every door.



Smoove Wall Switch

Available in 1 or 4 channel versions, add A hand-held remote that is more touch sensitive controls to your new door system.



Telis Remote Control

difficult to misplace and has large easy press buttons.



Wireless 3-channel wireless switch can

be installed inside the garage or home

for easy operation of your garage door.

Smart Plug

Wall Switch

Control this plug with your Keygo

remote control to operate lighting or

any powered item up to 3000 Watts.

Vision

Let natural light into your garage with vision slats. Available with or without glazing. Vision slats on wood effect doors are supplied in a brown finish.



External Release

If your garage has no other access, an external release is an option that allows you to wind the door open in the event of a power failure.



Somfy Motors

Somfy motors are available as an upgrade to the Europa Drive motor. Somfy motors open at 17rpm compared to the Europa Drive at 12rpm.



Galvanised steel stiffener straps are available on selected designs and add extra rigidity to the roll box - please ask for details.



SMART HOME

How you use Europa can be tailored to suit your ideal lifestyle.

Somfy Building happiness

THE SOMFY CONNECTIVITY KIT

Control your garage door from your smartphone!

Simple and convenient to use, the Somfy Connectivity kit allows you to control not just your garage doors but other compatible products all from your smartphone

Connect your lighting, gates, blinds and more, and control everything from one place. No need for multiple controls.

Want to set the garage door and gate to close and lights to turn off when you leave? No problem - The Somfy Connectivity Kit allows you to create scenes that play with a single tap or voice command*.

Each member of your family can have their own Somfy app on their phone too. No more looking for the remote control, just tap your phone.



* Additional device required for voice control, such as Amazon Echo or Google nest.



Features

- Control via smartphone app
- Programmes:
- Control devices individually or in groups
- Manually adjustable scenes
- Capacity: 20 scenes
- Compatible products:
- Capacity: 20 devices
- Indoor and outdoor blinds, awnings, gates & garage doors, roller shutters
- Lighting
- Protocols:
- io homecontrol and RTS
- Voice control

Compatible products













Europa garage door Callisto window Gate openers RTS

Light RTS Indoor plug RTS Philips Hue lighting





SMART HOME

How you use Europa can be tailored to suit your ideal lifestyle.



THE COMPLETE SMART HOME **SOLUTION**

TaHoma Switch puts you in control

Monitor and operate your garage doors, gates, blinds, curtains, lights, electrical equipment and heating with your smartphone or tablet.

Keep an eye on your home using cameras and movement detectors for home surveillance.

Somfy TaHoma Switch is a smart box and the heart of your Smart Home. It links you to your home via the smart TaHoma app.

Set up is simple and you can add products whenever it suits your needs or your budget. Most devices are wireless and battery powered, making installation quick and mess-free.



Compatible products:











Light RTS Indoor plug RTS



The Somfy TaHoma Switch hub allows control of your Europa garage door and other compatible home items from your tablet, pc or smart phone.

The TaHoma Switch is the beating heart of Somfy Smart Home. This smart box not only allows you to control individual products remotely via smart-phone or voice*, it also enables you to create scenario's involving groups of products and connects you to your home at all times.

A typical scenario might include linking your lights, window shutters and garage door together in a 'leave' scenario and Somfy Smart Home will take care of everything. The window shutters close, all the lights are turned off and the garage door automatically closes behind you.

*Requires a voice assistant. See below for compatible services.



Choose how to control your smart home: by smart-phone, tablet or computer.



Tahoma is compatible with:











DISCOVER THE POSSIBILITIES OF A **SOMFY SMART HOME!**



SECURITY & SAFETY

Bringing you peace of mind!

A range of cameras and sensors to allow you to monitor your home and security with alerts straight to your smart-phone.



Outdoor security camera (also in Anthracite





Opening detector*

Indoor security camera



Smoke detector*



Indoor movement detector*

CONVENIENCE

Keeping things simple!

Sensors to monitor temperature and light levels. Devices to control lighting, other home items and scenario players.



Lighting receiver outdoor ON/OFF



Lighting receiver indoor ON/OFF



Temperature sensor*



Sun sensor*



Scenario player*



controlled socket

REAL WORLD APPLICATION

Home delivery

Need to be out when an important delivery is due? With Europa and Somfy you can let your delivery driver into your garage, watch and speak to them while they leave you parcel safely in your garage and then close the door when they leave! All via your smartphone.



TaHoma Switch



camera



App Store







atlantic

legrand

GU



EUROPA

WHICH IS THE IDEAL DOOR FOR YOU?

COMPARISON	Europa Roller Garage Doors	Europa Elite Roller Garage Doors	Europa Compact +	Europa Compact Roller Garage Doors
Key Characteristics				
Security				
Secured by Design Accreditation		•		
Secure Locking System	•	•	•	•
Holiday Security Mode	•	•	•	
Alarm 105db	•	•	•	
Safety				
UKCA Marked	•	•	•	•
Safety Edge	•	•	•	
Safety Photo Cell	0	0	0	
Space Requirements & Options				
Headroom Required	250/300/350mm	250/300/350mm	205/250mm	205/250mm
Max. Over Guide Width	5200mm	5200mm	2540mm	2540mm
Max. Top of Box Height	4000mm	4000mm	3000mm	3000mm
Guide Rails	90mm/75mm	100mm	75mm/66mm	75mm/66mm
Curtain Slat Height	77mm	77mm	55mm	52mm
Internal Installation	•	•	•	•
External Installation	0	0	0	0
Full Box	•	•	•	•
Vision Slats	0			
Automation				
Rocker Switch Hold-to-Run	0	0	0	•
Remote Control	•	•	•	
Remote Control Accessories	0	0	0	
Smart Home Control	0	0	0	
Internal Manual Override	•	•	•	•
External Manual Override	0	0	0	0
Warranty				
2yr Door, 5yr Motor, Controls*	•	•	•	•
10yr Textured Finishes	•	•	•	•
5yr Smooth Finishes	•	•	•	•

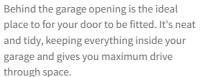
WHERE WILL MY DOOR BE FITTED?

BEHIND











For openings with limited space on the inside, fitting your door between garage opening still allows for a neatly tucked away door, but you will lose some drive through space.



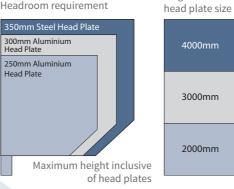
Europa can be fitted to the outside of the opening when the space inside the garage and the garage opening does not allow. The door box will be visible and the reverse face of the door will face outwards (Not suitable for textured doors).

HEADPLATE


SPACE REQUIREMENTS



Headroom requirement







2000mm

Maximum door

height for each

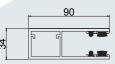
4000mm

3000mm

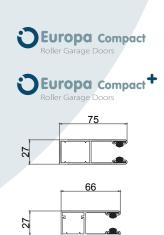




GUIDES







^{*}Excludes handsets, batteries & bulbs.





JANUARY 2024



